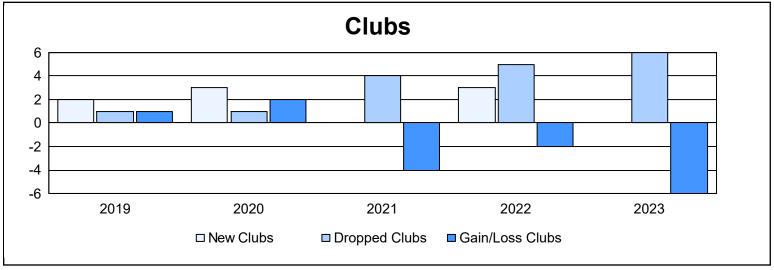
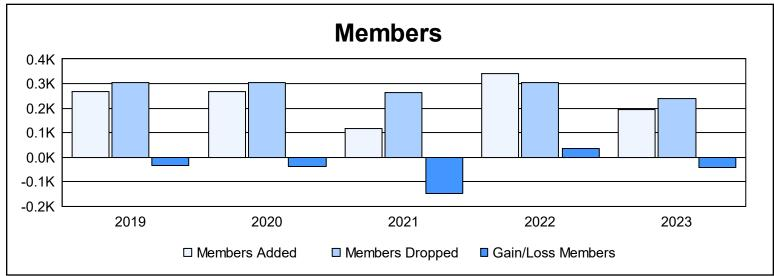
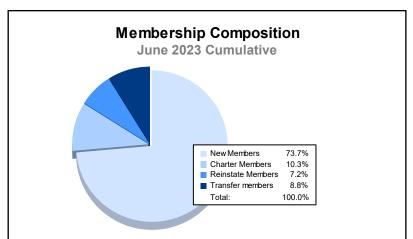
District 4 L3

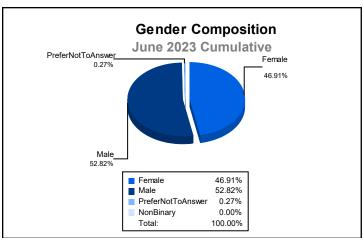
As of June 2023 Cumulative

Year	New Clubs	Dropped Clubs	Gain/ Loss Clubs	New Members	Charter Members	Reinstate Members	Transfer Members	Total Member Added	Total Members Dropped	Gain/ Loss Members
2018-2019	2	1	1	181	72	12	3	268	303	-35
2019-2020	3	1	2	178	73	11	4	266	303	-37
2020-2021	0	4	-4	92	9	9	5	115	262	-147
2021-2022	3	5	-2	191	74	59	17	341	306	35
2022-2023	0	6	-6	143	20	14	17	194	237	-43
Average	2	3	-2	157	50	21	9	237	282	-45









MBR0065 Page 2 of 2 5/10/2024 0:26:40PM